
KM University Rankings 30 June 2022

ธรา ธรรมโรจน์





Agenda

- Why?
- Analysis
- Selection
- Deployment

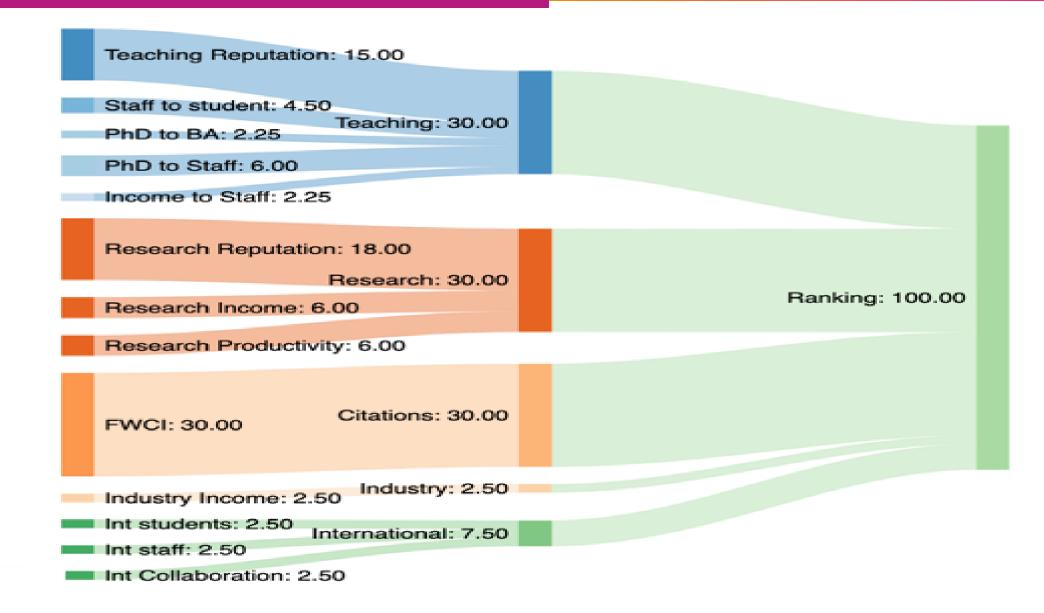
Visibility

Benchmarking

Performance analysis

	Times Higher Education	QS	Shanghai ARWU
Teaching environment	Faculty-student ratio 4.5%	Faculty-student ratio 20%	Allumni Nobels 10%
	Institutional income 2.25%		
	Doctorates to academic staff ratio 6%		
	Doctorates to bachelor's ratio 2.25%		
	Reputation Survey 15 %		
Research	Citation impact 30%	Citation per faculty 20%	Faculty Nobels 20%
	Reputation survey 18%	Reputation 40%	Papers in Nature and Science 20%
	Research income 6%		Highly cited researchers 20%
	Research productivity 6%		Papers in Science Citation Index 20%
International Outlook	International students 2.5%	International students 5%	
	International faculty 2.5%	International faculty 5%	
	International research papers 2.5%		
Knowledge transfer	Industry income 2.5%		
Employer reputation		Employer reputation 10%	
Productivity			Per capita performance 10%

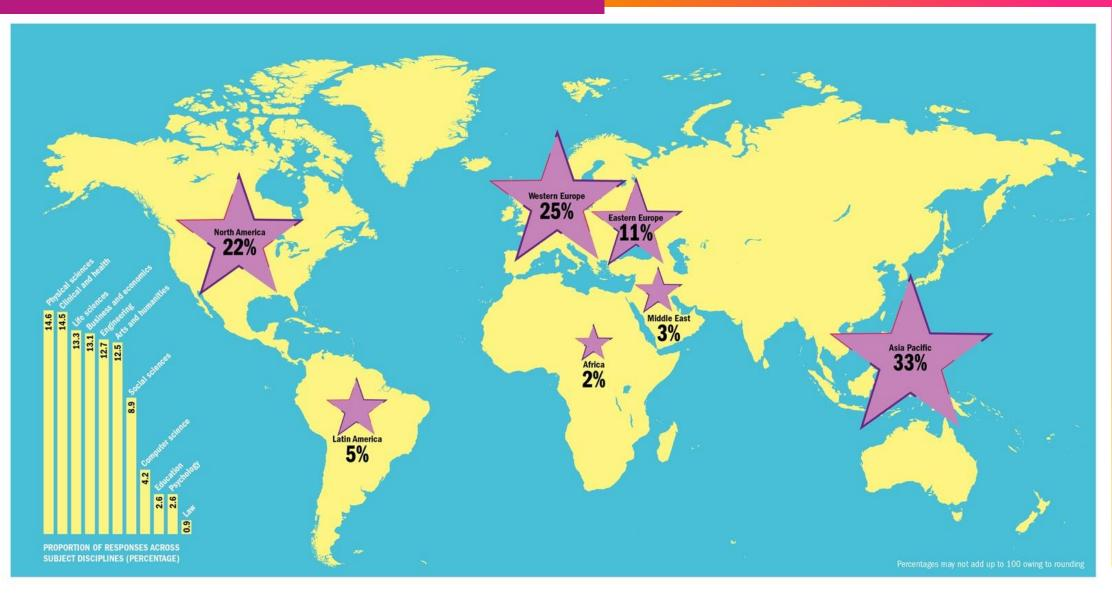
METHODOLOGY



Issues need to be explored

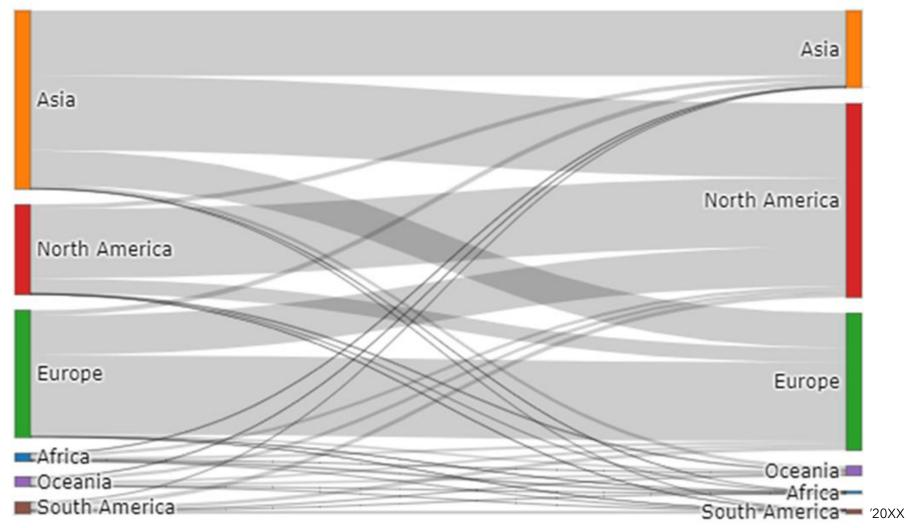
- + Reputations
- + Research (Databases/Normalization)
- + Comparative data

ACADEMIC REPUTATION SURVEY: THE





Reputation response: THE



Sample footer text

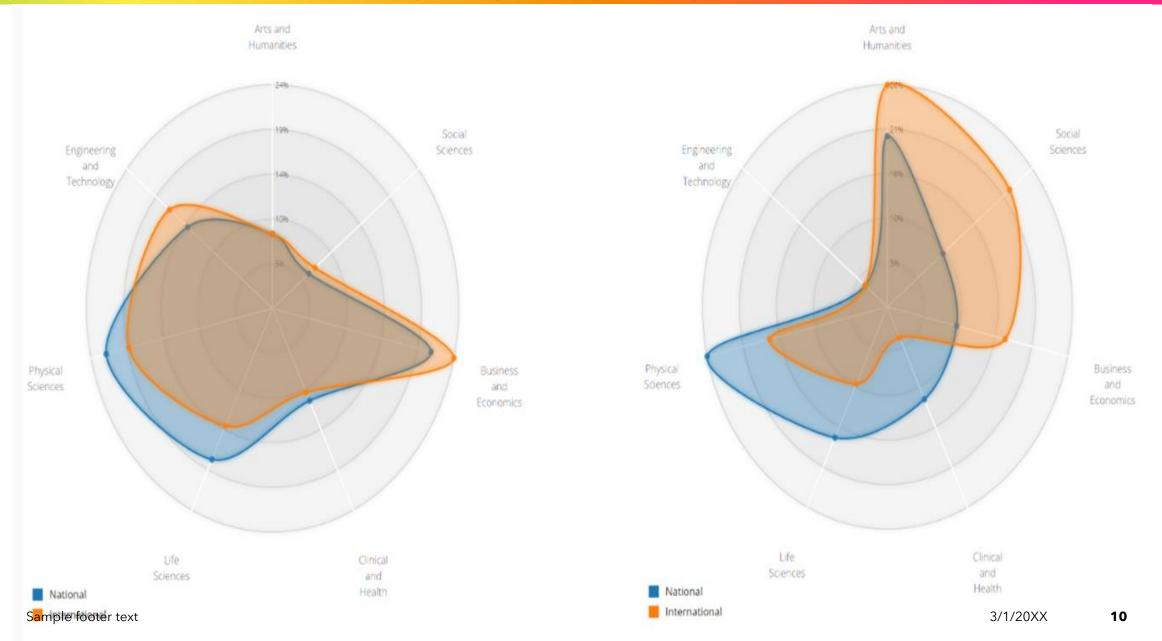
8

Reputation: QS



Sample footer text

Reputation managing strategies



RESEARCH DATABASES

Rankings	Research database	
THE	Scopus/ Elsevier B.V.	
QS	Elsevier	
URAP	InCites	
RUR	ISI Web of Sciences/Clarivate Analytics	
SIR	Scimaco/Scopus	
US news	Clarivate Analytics	

CALCULATING CITATIONS: THE

- We want to calculate the average number of citations that a piece of research from an institution receives
- **We normalise by**


*Year

THF

Type of publication

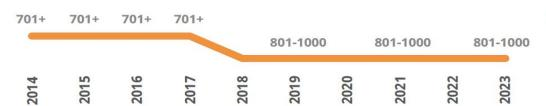
*Subject

- Within each cell we compare a paper to the average
- We average these scores across the university



RANKINGS TREND

COMPARATIVE

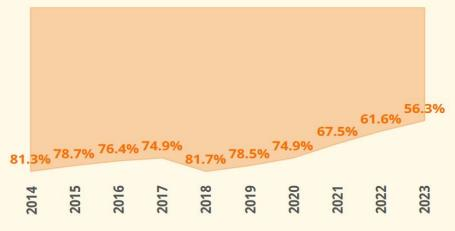


Since 2014, Khon Kaen University moved down to the 801-1000 rank range. Over the 10 considered years, the institution did not move up and fell once.

TOP 57%

In the 2023 edition, the institution performed among the top 57% in the QS World University Rankings.

PERCENTILE EVOLUTION QS WORLD UNIVERSITY RANKINGS



KKU Selection & Deployment

KKU - Direction







Thank you

ธรา ธรรมโรจน์